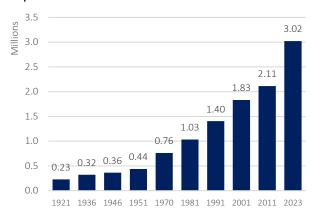
## **Preliminary Census Results**

2023

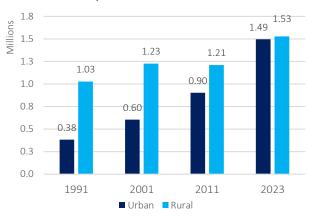
0.0005 4.85% 0.1003 13.04% 0.0001 50.00% 0.0003 14.29%

The preliminary census results affirm anticipated trends in Namibia's demographic landscape. With an increase of 43.0% in population size recorded in 2023 compared to 2011, the nation's populace now stands at 3.02 million individuals, a substantial rise from the 2.11 million recorded in 2011. Of particular significance is the diminishing disparity between urban and rural demographics. In 2011, urban inhabitants comprised 43% of the total population, contrasting with rural counterparts at 57%. By 2023, this demographic distribution has evolved towards a more equitable division, with rural residents now constituting 51% and urban dwellers accounting for 49%. This shift signifies a discernible narrowing of the urban-rural gap, approximating a reduction of 13.4%. The growth in rural populations, marked by a surge of 26.3% in 2023, was comparatively lower than the 65.5% increase observed in the urban populace since 2011.

#### **Population Size**



### Rural and Urban Split

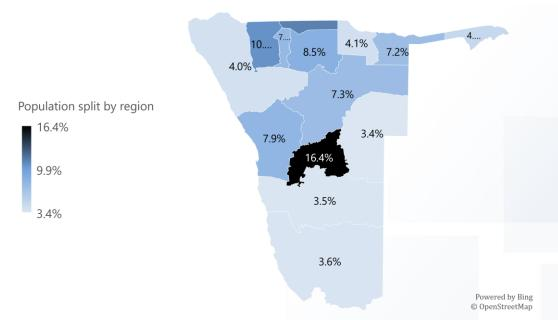


Source: Namibia Statistic Agency, IJG Securities

Source: Namibia Statistic Agency, IJG Securities

The Khomas region accommodates 16.4% of Namibia's population, totalling 494,605 individuals, and exhibits a population density of 13.4 people per square kilometres, ranking third in population density. With 337,729 inhabitants, constituting 11.2% of the populace, the Ohangwena region boasts the second-highest population, accompanied by the highest population density at 26.7 people per square kilometre. Conversely, the Hardap region is the least populated, housing a mere 106,680 individuals, equivalent to 3.5% of the total population.

# Population Split by Region



Source: Namibia Statistic Agency, IJG Securities

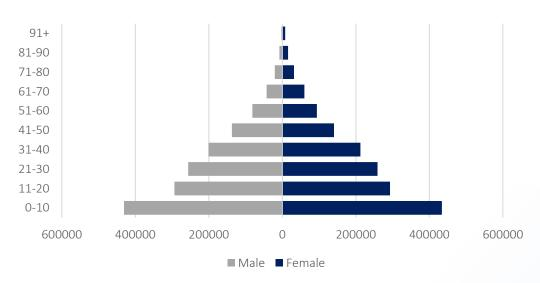


Population Density							
Region	Population	Area in km²	Persons per km²				
Ohangwena	337,729	10,709	31.5				
Oshana	230,801	8,656	26.7				
Khomas	494,605	36,950	13.4				
Omusati	316,671	26,600	11.9				
Zambezi	142,373	14,663	9.7				
KavangoEast	218,421	23,988	9.1				
Oshikoto	257,302	38,673	6.7				
KavangoWest	123,266	24,591	5.0				
Erongo	240,206	63,639	3.8				
Otjozondjupa	220,811	105,295	2.1				
Omaheke	102,881	84,745	1.2				
Kunene	120,762	115,616	1.0				
Hardap	106,680	109,713	1.0				
Karas	109,893	161,395	0.7				
Namibia	3,022,401	825,229	3.7				

Source: Namibia Statistic Agency, IJG Securities

Namibia exhibits an expansive population pyramid, defined by a higher percentage of the population comprising of younger age groups. Specifically, 65.1% of the populace is below the age of 31, with 48.0% falling below the age of 21.

## Namibia Population Pyramid



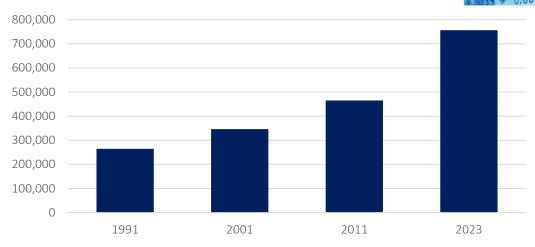
Source: Namibia Statistic Agency, IJG Securities

In 2023, Namibia recorded a total of 756,339 households, each averaging 3.8 individuals per household. This represents a significant increase of 62.7% in total households since 2011, and substantial jumps of 188.3% since 2001 and 186.1% since 1991. Notably, the Kavango West region boasts the highest household size, averaging 5.5 individuals per household, while the Khomas region registered the highest number of households at 483,936, with an average of 3.4 people per household.



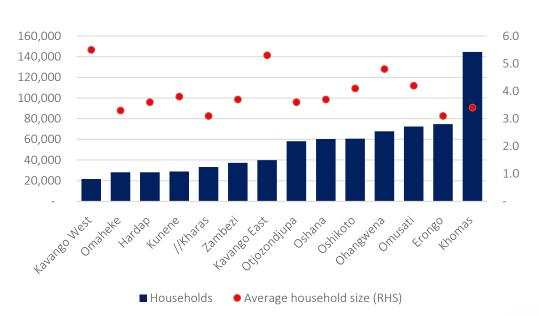
0.0005 4.85% 0.0003 13.04% 0.©01 50.00% 0.0003 14.29%

Total Number of Households



Source: Namibia Statistic Agency, IJG Securities

Number of Households per Region and Average Household Size



Source: Namibia Statistic Agency, IJG Securities





		_	ы	•	gs
	н	n	m	ın	OC

Group Chairman Group Managing Director Group Financial Director	mark@ijg.net	Tel: +264 (61) 256 699 Tel: +264 (81) 958 3510
1 0 0	mark@ijg.net	Tel: +264 (81) 958 3510
Group Financial Director		101. 1201 (01) 330 3310
	helena@ijg.net	Tel: +264 (81) 958 3528
Group Compliance Officer	leonie@ijg.net	Tel: +264 (81) 958 3533
Financial Manager	tashiya@ijg.net	Tel: +264 (81) 958 3511
Financial Manager	benita@ijg.net	Tel: +264 (81) 958 3539
Financial Accountant	- 70	Tel: +264 (81) 958 3536
Group PA	reception@ijg.net	Tel: +264 (81) 958 3500
Managing Director Designate	eric@iig net	Tel: +264 (81) 958 3530
0 0	- 70	Tel: +264 (81) 958 3512
	- 70	Tel: +264 (81) 958 3515
	- 70	Tel: +264 (81) 958 3534
	- 70	Tel: +264 (81) 958 3534
Sales and Research	zane@ijg.net	Tel: +264 (81) 958 3543
Managing Director	andri@ijg net	Tel: +264 (81) 958 3518
0 0	- 30	Tel: +264 (81) 958 3537
0	- 70	Tel: +264 (81) 958 3540
-		Tel: +264 (81) 958 3538
9	, - ,0	Tel: +264 (81) 958 3539
·	- 70	Tel: +264 (81) 958 3523
	9 ,0	Tel: +264 (81) 958 3521
Wealth Administration	calvin@ijg.net	Tel: +264 (81) 958 3514
Managing Director	iakob@iig.net	Tel: +264 (81) 958 3517
0 0	, - , 0	Tel: +264 (81) 958 3531
•	- 10	Tel: +264 (81) 958 3541
,	9 70	Tel: +264 (81) 958 3532
Value Add Analyst	fares@ijg.net	Tel: +264 (81) 958 3527
& IJG Unit Trusts		
Assistant Portfolio Manager	chidera@ijg.net	Tel: +264 (81) 958 3523
Managing Director	herbert@ijg.net	Tel: +264 (81) 958 3522
Director	- 70	Tel: +264 (81) 958 3500
	, - 10	Tel: +264 (81) 958 3542
	0 - 10	Tel: +264 (81) 958 3535
Assistant Corporate Auvisur	arsula@ijg.iict	161. 1204 (01) 330 3333
	Group Compliance Officer Financial Manager Financial Manager Financial Accountant Group PA  Managing Director Designate Equity & Fixed Income Dealing Settlements & Administration Head: Research Sales and Research Sales and Research  Managing Director Head Wealth Manager Wealth Manager Wealth Manager Head of Operations Wealth Administration  Managing Director Business Analyst Business Analyst Business Analyst Value Add Analyst  & IJG Unit Trusts  Managing Director Managing Director  Managing Director Managing Director	Group Compliance Officer Financial Manager Financial Manager Financial Manager Financial Manager Financial Accountant Group PA  Managing Director Designate Equity & Fixed Income Dealing Settlements & Administration Head: Research Sales and Research Sales and Research Sales and Research Wealth Manager Wealth Manager Wealth Manager Wealth Administration Financiae@ijg.net Wealth Administration Calvin@ijg.net  Managing Director  Business Analyst Business Analyst Business Analyst Peterson@ijg.net  Walue Add Analyst Fare@ijg.net  Value Add Analyst Fare@ijg.net  Managing Director Jolyon@ijg.net  Managing Director Jolyon@ijg.net Director Jolyon@ijg.net Director Jolyon@ijg.net Director Jolyon@ijg.net Director Jolyon@ijg.net Lase@ijg.net Director Jolyon@ijg.net Director Jolyon@ijg.net Lase@ijg.net Director Jolyon@ijg.net Director Jolyon@ijg.net Lase@ijg.net Director Jolyon@ijg.net Lase@ijg.net Director Jolyon@ijg.net Director Jolyon@ijg.net Lase@ijg.net Director Jolyon@ijg.net Lase@ijg.net Las

No representation is given about, and no responsibility is accepted, for the accuracy or completeness of this document. Any views reflect the current views of IJG Holdings (Pty) Ltd. The views reflected herein may change without notice. IJG Holdings (Pty) Ltd provides this document to you for information purposes only and should not be constructed as and shall not form part of an offer or solicitation to buy or sell securities or derivatives. It may not be reproduced, distributed or published by any recipient for any purposes.



Independent. Focused.

Personalised.